Mersey Gateway and Silver Jubilee Bridge statistics

APRIL TO JUNE 2024

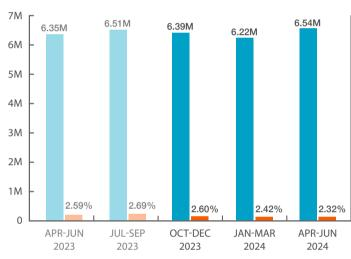
DURING APRIL TO JUNE 2024:

- MOST JOURNEYS EVER RECORDED ACROSS THE RIVER IN HALTON over 6.54 million journeys
 were made over the Mersey Gateway and Silver Jubilee bridges between April-June 2024, with May being
 the busiest month on record
- TRAFFIC LEVELS CONSISTENTLY EXCEEDING TWO MILLION JOURNEYS EACH MONTH every month since April 2023 has seen over two million journeys made across the river
- HIGHEST NUMBER OF APP PAYMENTS RECORDED SINCE ITS LAUNCH over 156,000 payments were made using the Quick-Pay app in May 2024, with over 93% of customers continuing to choose digital or automated payment methods
- PCNs REMAIN CONSISTENT AS A % OF OVERALL JOURNEYS over 97.6% of journeys were paid for on time

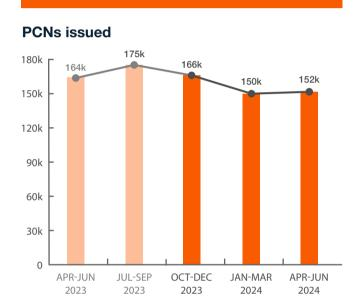
All revenue, either from tolls/charges or PCNs, contributes towards payment for the Mersey Gateway Bridge. It is not retained by the council or any of its contractors.

Crossings up year on year

Total journeys and number of PCNs issued

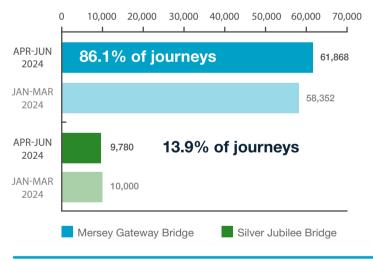


PCNs remain consistent



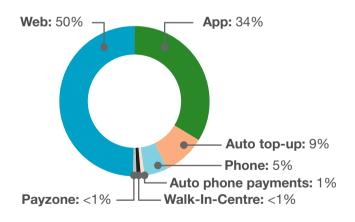
Bridge usage from April – June 2024

Average number of journeys per day



Payment methods April - June 2024

Over 93% of payments made via digital or automated channels



Total journeys and Penalty Charge Notices (PCNs)

Over 97.6% of customers paid their toll/charge on time

Total journeys (2024)		PCNs issued (2024)	
January:	2.05M	January:	56k
February:	2.00M	February:	50k
March:	2.17M	March:	44k
April:	2.12M	April:	49k
May:	2.26M	May:	54k
June:	2.16M	June:	49k

Revenue (total and percentage from PCNs)

