Mersey Gateway and Silver Jubilee Bridge statistics

JULY TO SEPTEMBER 2024

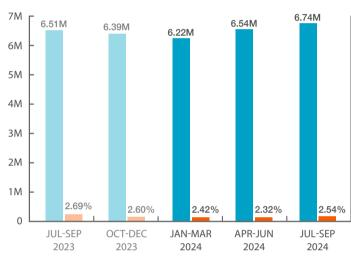
DURING JULY TO SEPTEMBER 2024:

- MOST JOURNEYS EVER RECORDED ACROSS THE RIVER IN HALTON over 6.74 million journeys
 were made over the Mersey Gateway and Silver Jubilee Bridges between July September 2024, with July
 the busiest month on record
- OVER 81,000 VEHICLES USING THE BRIDGES EVERY WEEKDAY with over 86% of vehicles using the Mersey Gateway Bridge to cross the river
- MORE CUSTOMERS CHOOSING TO REGISTER WITH MERSEYFLOW AND USE THE AUTO TOP-UP SYSTEM THAN EVER shown by over 93% of customers using digital or automated payment methods
- PCNs REMAIN CONSISTENT AS A % OF OVERALL JOURNEYS over 97.4% of journeys were paid for on time

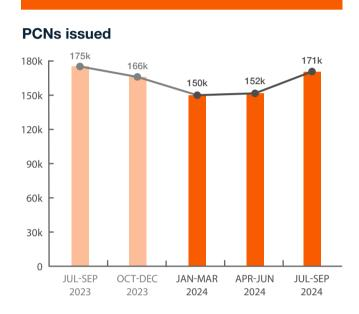
All revenue, either from tolls/charges or PCNs, contributes towards payment for the Mersey Gateway Bridge.

Record quarterly journey numbers

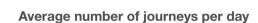
Total journeys and number of PCNs issued

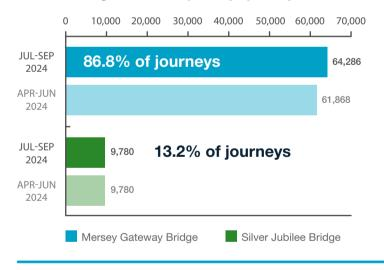


PCNs remain consistent



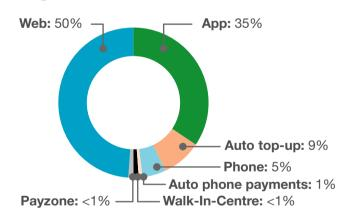
Bridge usage from July - September 2024





Payment methods July - September 2024

Over 93% of payments made via digital or automated channels



Total journeys and Penalty Charge Notices (PCNs)

Over 97.4% of customers paid their toll/charge on time

Total journeys		PCNs issued	
(2024)		(2024)	
April:	2.12M	April:	49k
May:	2.26M	May:	54k
June:	2.16M	June:	49k
July:	2.29M	July:	62k
August:	2.26M	August:	55k
September:	2.19M	September:	54k

Revenue (total and percentage from PCNs)

